# FY24 REVENUE PROJECTIONS -GENERAL FUND

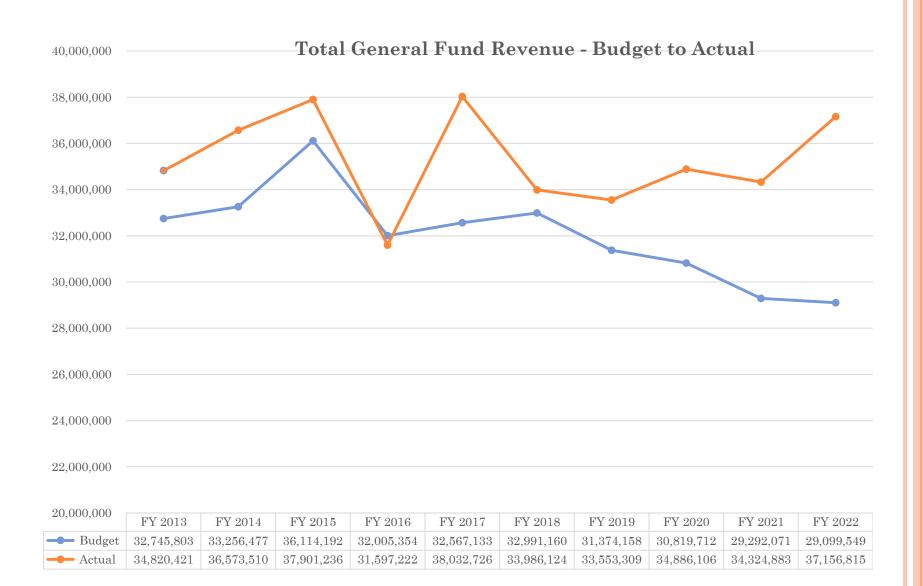
# PURPOSE OF GENERAL FUND REVENUE PROJECTIONS

### • Sustainability

- Ensure that General Fund operating budget does not exceed projected General Fund revenue
- Comparison of Budget to Actual
  - Reconciliation of what we anticipated in prior years vs. actual revenues received

GENERAL FUND REVENUE BUDGET TO ACTUAL

- From FY 2013 to FY 2022, actual revenue exceeded annual budget nine times
- For entire 10 year period, revenue has exceeded budget by:
  - \$32,566,743, cash basis investment income included (110.2% of budget)

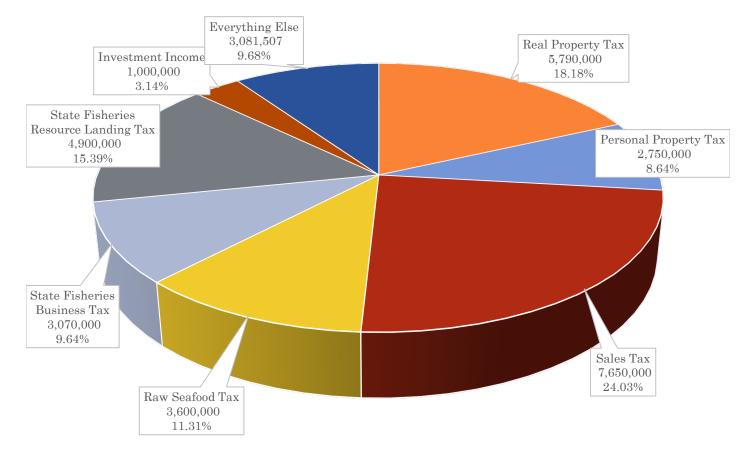


### FY 2024 GENERAL FUND PROJECTION

Real Property Tax Personal Property Tax Sales Tax Raw Seafood Tax State Fisheries Business Tax State Fisheries Resource Landing Tax **Investment** Income Everything Else Total

\$5,790,000 2,750,000 7,650,000 3,600,000 3,070,000 4,900,000 1,000,000 3,081,507 \$31,841,507

#### FY 2024 General Fund Estimated Revenue



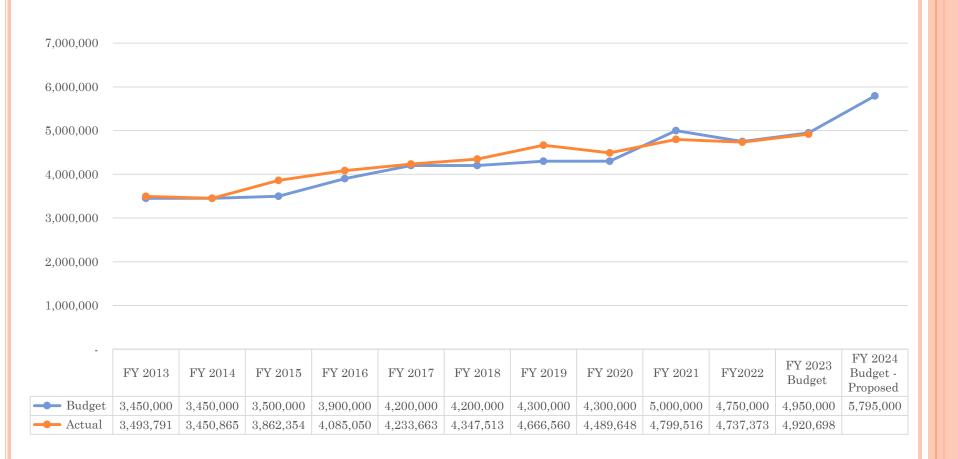
### MAJOR REVENUE SOURCES

- Real Property Tax
- Personal Property Tax
- Sales Tax
- Raw Seafood Tax
- Alaska Fisheries Business Tax
- Alaska Fisheries Resource Landing Tax
- Over last 10 fiscal years, these taxes have accounted for 80.1% of General Fund revenues
- For FY 2024, estimated to account for 87.2% of General Fund revenues

MAJOR REVENUE SOURCE – REAL PROPERTY TAX

- Mill Rate 10.5
- Last adjustment 2024 9.0 to 10.5
  2023 10.5 to 9.0
  2009 11.79 mills to 10.5
- Since FY 2013: Average of 11.9% of GF Revenue
- General upward trend during that time
- FY 2023 budget \$4,950,000 (16.5% of GF Rev)
- FY 2024 budget \$5,795,000 (18.2%)

#### **Real Property Tax Budget vs Actual**



MAJOR REVENUE SOURCE – PERSONAL PROPERTY TAX

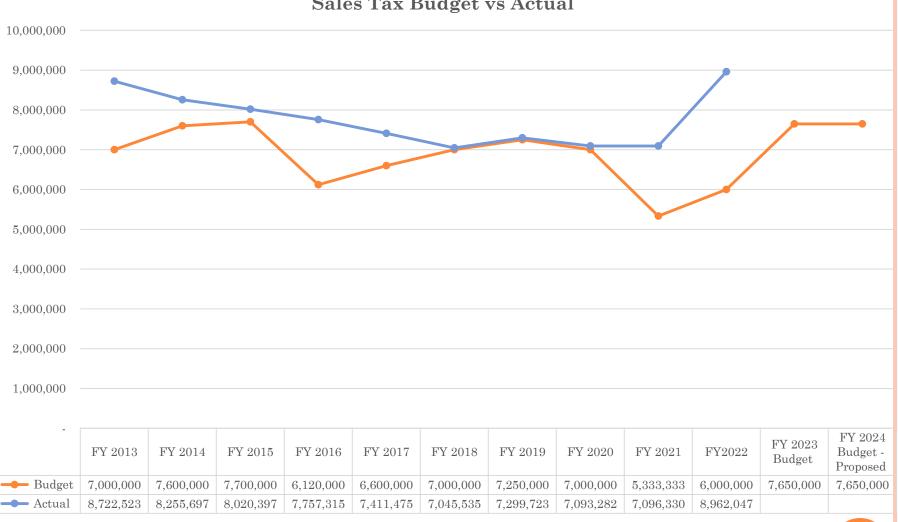
- Mill Rate 10.5
- Last adjustment 2024 9.0 to 10.5
  2023 10.5 to 9.0
  2009 11.79 mills to 10.5
- Since FY 2013: Average of 5.9% of GF Revenue
- General upward trend during that time
- FY 2023 budget \$2,350,000 (7.8%)
- FY 2024 budget \$2,750,000 (8.6%)



#### Personal Property Tax Budget vs Actual

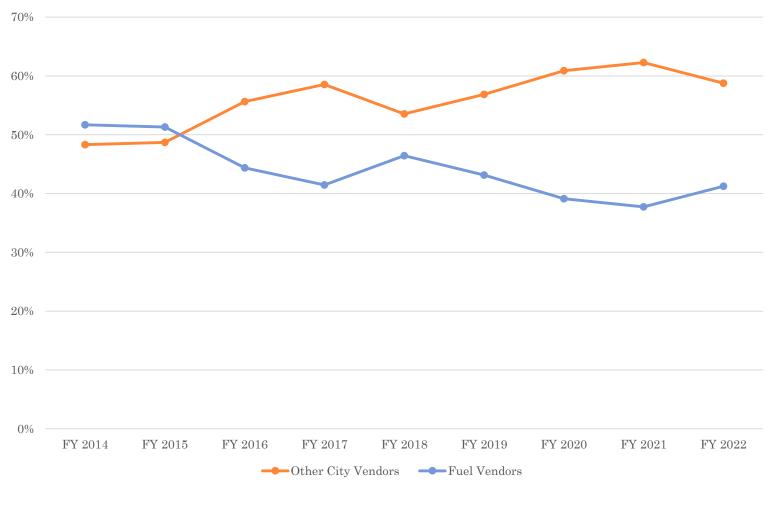
### MAJOR REVENUE SOURCE – SALES TAX

- Current Rate 3%
  - General Fund Portion 2%
  - 1% Sales Tax Fund 1%
- Since FY 2013: Average of 22.0% of GF Revenue
- General downward trend during that time
- Strong correlation to Alaska North Slope Crude
- FY 2023 budget \$7,650,000 (20.6%)
- FY 2024 budget \$7,650,000 (24.8%)



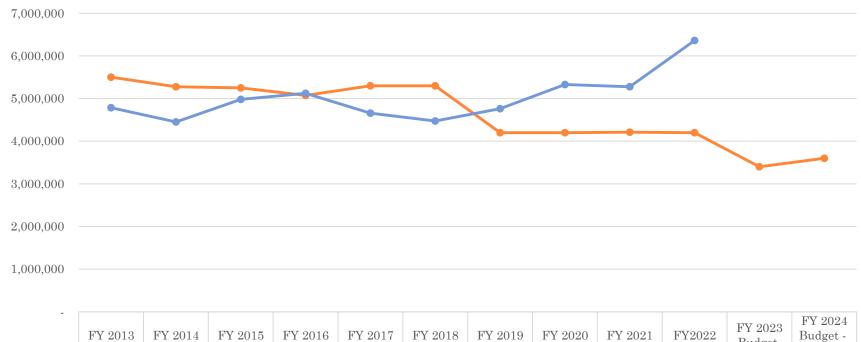
#### Sales Tax Budget vs Actual

### Fuel Sales impact on Sales Tax



### MAJOR REVENUE SOURCE – RAW SEAFOOD TAX

- o Current Rate − 2%
- Since FY 2013: Average of 14.2% of GF Revenue
- Fairly volatile during that time
- Difficult to forecast
- FY 2023 budget \$3,400,000 (11.3%)
- FY 2024 budget \$3,600,000 (11.3%)



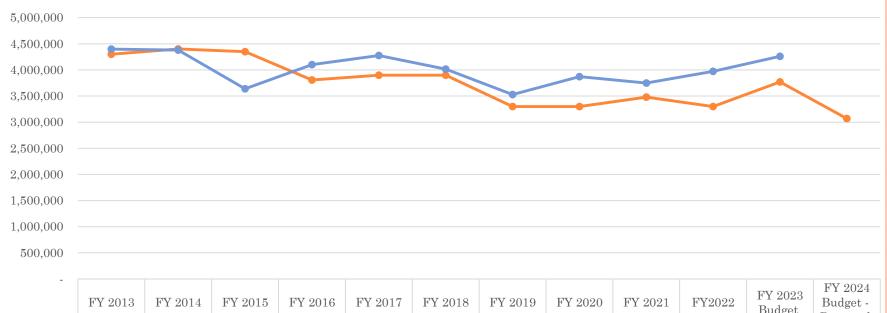
#### Raw Seafood Tax Budget vs Actual

 FY 2013
 FY 2014
 FY 2015
 FY 2016
 FY 2017
 FY 2018
 FY 2019
 FY 2020
 FY 2021
 FY 2022
 FY 2023
 FY 2024
 Sudget
 Sudge

MAJOR REVENUE SOURCE – State Fisheries Business Tax

- Current Rate 1.5%
- Since FY 2013: Average of 11.3% of GF Revenue
- Fairly straight forward calculation
- Based on prior calendar year fishery data
- FY 2023 budget \$3,770,000 (12.5%)
- FY 2024 budget \$3,070,000 (9.6%)

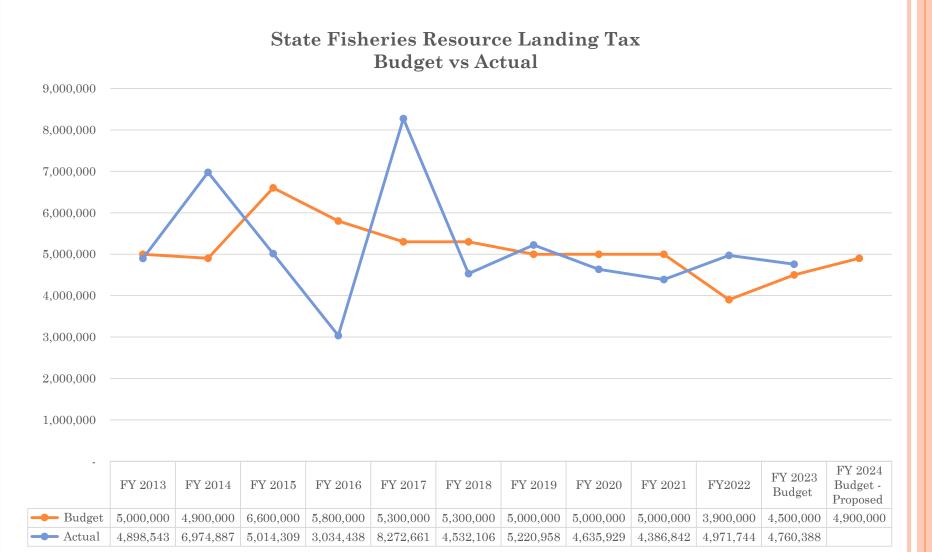
### State Fisheries Business Tax Budget vs Actual

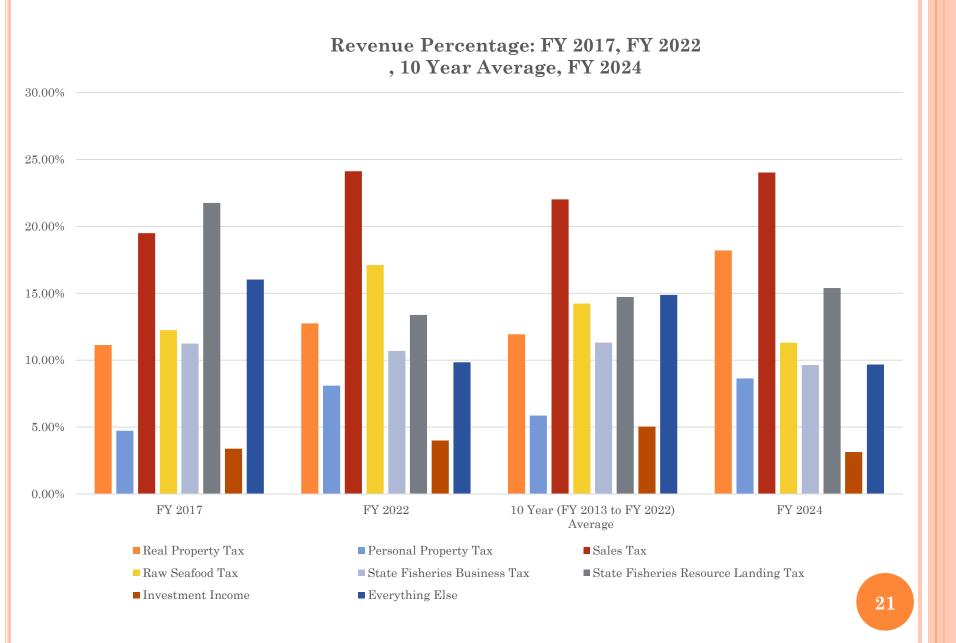


|        | FY 2013   | FY 2014   | FY 2015   | FY 2016   | FY 2017   | FY 2018   | FY 2019   | FY 2020   | FY 2021   | FY2022    | Budget    | Budget -<br>Proposed |
|--------|-----------|-----------|-----------|-----------|-----------|-----------|-----------|-----------|-----------|-----------|-----------|----------------------|
| Budget | 4,300,000 | 4,400,000 | 4,350,000 | 3,806,700 | 3,900,000 | 3,900,000 | 3,300,000 | 3,300,000 | 3,480,663 | 3,300,000 | 3,770,000 | 3,070,000            |
| Actual | 4,398,441 | 4,377,934 | 3,639,448 | 4,099,315 | 4,276,287 | 4,014,323 | 3,528,499 | 3,869,625 | 3,747,582 | 3,973,545 | 4,258,311 |                      |

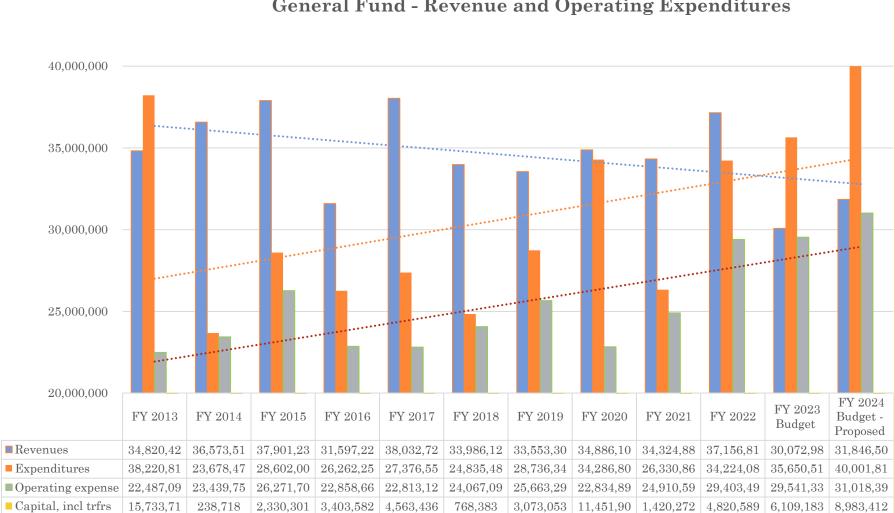
MAJOR REVENUE SOURCE – State Fisheries Resource Landing Tax

- Current Rate 1.5%
- Since FY 2013: Average of 14.7% of GF Revenue
- Difficult to predict with accuracy
- Based on:
  - Prior calendar year fishery data reported to the State
  - State published price book
- FY 2023 budget \$4,500,000 (15.0%)
- FY 2024 budget \$4,900,000 (15.4%)



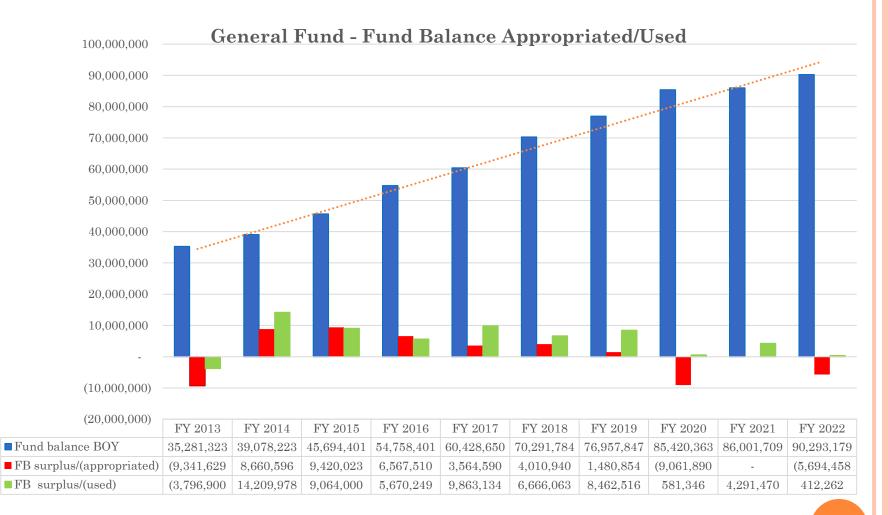


45,000,000



### **General Fund - Revenue and Operating Expenditures**

22



# QUESTIONS